

**Amarr** Residential Garage Doors

www.amarr.com



Openings in Steel. Express your style in steel. Amarr garage doors make it happen.

Exceptional performance, low maintenance and durability, available in eight steel collections.

From classic carriage house designs to contemporary flush panels,

get a striking look that stands the test of time.

- 2 AMARR CLASSICA®
- 4 OPTIONS
- 6 AMARR OAK SUMMIT®
- 8 AMARR HILLCREST
- 10 AMARR DESIGNER'S CHOICE
- 12 AMARR HERITAGE™
- **14** AMARR STRATFORD®
- 16 AMARR LINCOLN
- 18 AMARR OLYMPUS
- 20 OPTIONS
- **21) STEEL SPECIFICATIONS**

# Openings in Steel.

The Construction.

Amarr steel garage doors are built with low-maintenance, heavy-duty steel. Choose from 1000 single, 2000 double or 3000 triple-layer construction for your desired level of energy efficiency and noise control. Experience the strength, security, and peace of mind you get with steel.

# 1000

#### Single-Layer: Steel

Amarr Classica®, Oak Summit®, Heritage™ & Stratford®

Get value and durability with an Amarr 1000 single-layer steel door. These heavy-duty steel doors are durable, reliable, and low maintenance.

- Heavy-duty Exterior Steel
- Durable, Reliable, Low Maintenance







# 2000

#### Double-Layer: Steel + Insulation

Amarr Classica, Oak Summit, Heritage & Stratford

An Amarr 2000 double-layer door provides durable, low maintenance features, plus a layer of vinylcoated insulation for increased thermal properties and quieter operation.

- Heavy-duty Exterior Steel
- Durable, Reliable, Low Maintenance
- Environmentally Safe Polystyrene Thermal Insulation with Vinyl Backing
- Energy Efficient
- Quiet Operation



#### 3000

#### Triple-Layer: Steel + Insulation + Steel

Amarr Classica, Oak Summit, Heritage, Stratford, Hillcrest, Lincoln, Designer's Choice & Olympus


For the toughest, most energy-efficient steel door, an Amarr 3000 triple-layer door includes the ultimate in thermal properties, plus a layer of steel for a finished interior look and added durability.

- Heavy-duty Exterior and Interior Steel
- Durable, Reliable, Low Maintenance
- Environmentally Safe Polystyrene or Polyurethane Thermal Insulation
- Superior Energy Efficiency
- Extra Quiet Operation
- \* For True White Bead Board only.

  \*\* For all panels and colors except True White Bead Board.
- † For True White Short Panel only. ‡ For all panels and colors except True White Short Panel.



6.64



















# AMARR CLASSICA®



Looks can be deceiving. From a distance, you see wood. Up close, it's sturdy, durable, low-maintenance steel. The Amarr Classica collection of carriage house doors. Precision-shaped doors in fresh, clean, classic carriage house styles that go up and down like traditional garage doors. Three-section tall designs, instead of four, help deliver a more authentic carriage house look. Deception never looked so good.



Unique three-section tall carriage house style doors available in seven stamped-steel panel designs.

See page 21 for complete specifications.

# 1000

Single-Layer: Steel

# 2000

Double-Layer: Steel + Insulation

# 3000

Triple-Layer: Steel + Insulation + Steel

# Decorative Options

Optional decorative hardware, reminiscent of authentic hardware found on original carriage houses, adds character to your door.

See pp. 4–5 for all window and hardware options.





R-VALUE 13.35°

\* For Amarr Classica 3000 only.



Cortona with Americana Windows (C57)




Tuscany with Closed Arch (T1)



Bordeaux with Closed Square (B2)



DESIGNS















\*Long Panel Arched Top not available.

# 0 P T I O N S

#### AMARR CLASSICA® TOP SECTIONS























Design visibility varies due to lighting.

 ${\it \top} Tempered\ obscure\ glass\ with\ baked-on\ ceramic\ design.$ 















‡ Designs also available with obscure glass.



TWO-TONE PAINT OPTIONS\*\*

BASE DOOR

PANEL TRUE WHITE ALMOND WICKERTAN SANDTONE TERRATONE DARK BROWN

TRUE WHITE ALMOND WICKERTAN SANDTONE TERRATONE DARK BROWN

WICKER TAN SANDTONE

TERRATONE DARK BROWN

DARK BROWN DARK BROWN

# DECORATIVE HARDWARE & LOCK









Long Bead Board design with Moonlite DecratTrim in True White with Blue Ridge handles and hinges



# AMARR OAK SUMMIT®



Self-Expression shouldn't cost a fortune. With the Amarr Oak Summit collection it won't.

These durable steel doors offer an attractive carriage house look. Choose from a variety of door colors, decorative hardware, and window accents.

Customize your home with our most affordable carriage house door.



<sup>†</sup>Color only available in Amarr Oak Summit 3000.

The Amarr Oak Summit collection is available in four carriage house designs with your choice of eleven colors.

See page 21 for complete specifications.

Raised with Jardin DecraGlass (RS75)

# 1000

Single-Layer: Steel

# 2000

Double-Layer: Steel + Insulation

# 3000

Triple-Layer: Steel + Insulation + Steel

#### **Decorative Options**

Give your door a unique carriage house look with a variety of decorative hardware options.

See page 5 for all decorative hardware options, page 20 for window options.

Raised with Stockton DecraTrim (RS20)



Long Bead Board with Sunray DecraTrim (LPBB27)






Bead Board with Prairie DecraTrim (BB21)



DESIGNS









COLORS Actual paint colors may vary from samples shown. Amarr steel doors are pre-painted; for custom colors, exterior latex paint must be used.















HUNTER GREEN†











 $^\dagger$  Color only available in Amarr Oak Summit 3000.

 $<sup>^{</sup>st}$  Price upcharge applies.



#### AMARR HILLCREST

Beauty that's more than skin deep. With the Amarr Hillcrest collection, you get more than a custom carriage house look with a wide range of colors, decorative hardware and window styles.

You get the efficiency and durability of 2-inch thick, triple-layer construction and a competitive price.

The Amarr Hillcrest collection. Value is a beautiful thing.



The Amarr Hillcrest collection is available in four carriage house designs with your choice of four color options.

See page 21 for complete specifications.

# 3000

Triple-Layer: Steel + Insulation + Steel

**9.05** 

#### **Decorative Options**

Choose DecraTrim window inserts or DecraGlass windows to coordinate with your home's design along with optional decorative hardware.

See page 20 for all window options. For decorative hardware, see page 5.

Long Bead Board with Closed Square (LPBB)



Recessed with Stockton Decratrim (RE20)




Bead Board with Cascade DecraTrim (BB23)



Recessed with Mission DecraGlass (RE71)




#### DESIGNS









COLORS Actual paint colors may vary from samples shown. Amarr steel doors are pre-painted; for custom colors, exterior latex paint must be used.









AMARR HILLCREST STEEL

Bead Board design with Stockton DecraTrim in True White with Blue Ridge handles and hinges



# AMARR DESIGNER'S CHOICE

Design and energy efficiency make the Amarr Designer's Choice doors popular models.

With triple-layer construction and superior insulation R-value of 19.40\*, these durable,
low-maintenance doors give you the ultimate in quiet operation and energy efficiency.



The Amarr Designer's Choice model is available in four carriage house designs and six color options.

See page 21 for complete specifications.

Bead Board with Cascade DecraTrim (BB23)

# 3000

Triple-Layer: Steel + Insulation + Steel



\* For True White Bead Board only. 13.35 R-value for all other panels and colors.

#### **Decorative Options**

Choose from DecraTrim inserts or DecraGlass windows to best coordinate with your home.

See page 20 for all window options. For decorative hardware, see page 5.

Long Bead Board with Stockton DecraTrim (LPBB20)



Raised Closed (RS)



Bead Board with Victorian DecraGlass (BB54)



Recessed with Moonlite DecraTrim (RE24)



#### DESIGNS









COLORS Actual paint colors may vary from samples shown. Amarr steel doors are pre-painted; for custom colors, exterior latex paint must be used.













\* Price upcharge applies



# AMARR HERITAGE™



Tradition never goes out of style. Choose from four different panel designs to create the steel garage door you always wanted. The Amarr Heritage collection features low-maintenance, heavy gauge steel doors in your choice of traditional styles.

Great looks for years to come.



<sup>†</sup>Color only available in Amarr Heritage 3000. Price upcharge applies

Flush Panel (FP)‡

The Amarr Heritage collection is available in a variety of panel designs and colors.

See page 21 for complete specifications.

# 1000

Single-Layer: Steel

# 2000

Double-Layer: Steel + Insulation

# 3000

Triple-Layer: Steel + Insulation + Steel

#### **Decorative Options**

Choose from contemporary or craftsmen  ${\tt DecraGlass\ windows\ or\ DecraTrim\ window}$ inserts to coordinate with your home.

See page 20 for all window options, page 5 for decorative lock option.





Short Panel with Americana DecraGlass (SP57) †

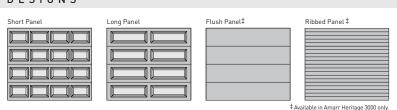


Short Panel with Stockton DecraTrim (SP20)



# DESIGNS

Ribbed Panel (RP)‡



COLORS Actual paint colors may vary from samples shown. Amarr steel doors are pre-painted; for custom colors, exterior latex paint must be used















 $<sup>^\</sup>dagger$  Color only available in Amarr Heritage 3000. Price upcharge applies.

Short Panel design in Golden Oak†



# AMARR STRATFORD®



Time-honored style. The Amarr Stratford collection offers four traditional designs,

11 color choices, and 21 decorative window options. This durable and low-maintenance collection provides section interfaces designed to reduce the risk of serious finger and hand injuries.

The Amarr Stratford collection. A statement of style.



<sup>†</sup>Color only available in Amarr Stratford 3000.

The Amarr Stratford collection is available in a variety of panel designs and 11 colors.

See page 21 for complete specifications.

# 1000

Single-Layer: Steel

# 2000

Double-Layer: Steel + Insulation

# 3000

Triple-Layer: Steel + Insulation + Steel

#### **Decorative Options**

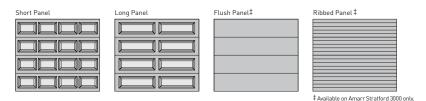
Choose from contemporary or craftsmen DecraGlass windows or DecraTrim window inserts to coordinate with your home.

See page 20 for all window options, page 5 for decorative lock option.

Long Panel with Heartland DecraGlass (SP70)†



#### DESIGNS



COLORS Actual paint colors may vary from samples shown. Amarr steel doors are pre-painted; for custom colors, exterior latex paint must be used.

























MAHOGANY†\*

 $<sup>^\</sup>dagger$  Color only available in Amarr Stratford 3000.

<sup>\*</sup> Price upcharge applies.

Long Panel design with Stockton DecraTrim in True White



#### AMARR LINCOLN

Traditional style. Exceptional value. The Amarr Lincoln collection combines unique, yet timeless traditional designs and color options with the efficiency and durability of 2-inch thick, triple-layer construction.

Along with 24 decorative window choices, this affordable collection delivers premium style at a competitive price.

The Amarr Lincoln collection. A new tradition of style and value.



The Amarr Lincoln collection is a traditional door offered in Short, Long, Flush, or Ribbed panel designs. Four colors are available.

See page 21 for complete specifications.

# 3000

Triple-Layer: Steel + Insulation + Steel

# **9.05**

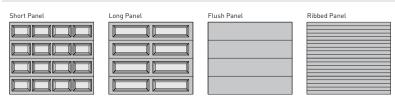
#### **Decorative Options**

Choose from DecraTrim window inserts or DecraGlass windows to coordinate with your home's design.

See page 20 for all window options.



#### DESIGNS



COLORS Actual paint colors may vary from samples shown. Amarr steel doors are pre-painted; for custom colors, exterior latex paint must be used.













# AMARR OLYMPUS

When it comes to ultimate protection, the Amarr Olympus stands tall.

With triple-layer construction and superior insulation R-value of 19.40\*, these durable,

low-maintenance doors give you the ultimate in quiet operation and energy efficiency.



The Amarr Olympus model is available in Short Panel and Long Panel designs and six color options.

See page 21 for complete specifications.

# 3000

Triple-Layer: Steel + Insulation + Steel

# R-VALUE 19.40°

\* For True White Short Panel only. 13.35 R-value for all other panels and colors.

#### **Decorative Options**

Choose from DecraTrim inserts or DecraGlass windows to best coordinate with your home.

See page 20 for all window options.



Short Panel with Prairie DecraTrim (SP21)





Short Panel with Sunray DecraTrim (SP27)




Short Panel with Riviera DecraGlass (SP55)



Long Panel with Thames DecraTrim (LP30)



#### DESIGNS





COLORS Actual paint colors may vary from samples shown. Amarr steel doors are pre-painted; for custom colors, exterior latex paint must be used.














\* Price upcharge applies

#### **OPTIONS**

Visit amarr.com and access the Amarr Door Designer to view specific designs in various architectural styles.



S T E E L C O L O R S

See specifications on page 21 for model availability.
Actual paint colors may vary from samples shown.

Amarr steel doors are pre-painted; for custom colors, exterior latex paint must be used. Visit amarr.com for instructions on painting.

HUNTER GREEN

GRAY

BLACK\*

GOLDEN OAK\*

WALNUT\*

DARK BROWN

MAHOGANY\*

\*Price upcharge applies.

ALMOND

WICKER TAN

SANDTONE

TERRATONE

TRUE WHITE

# STEEL SPECIFICATIONS

ENTREMATIC CLASSICA 1000  PANEL DESIGNS (Safe Guard)  Short  Long  Flush  Ribbed	CLASSICA 2000	CLASSICA 3000	OAK SUMMIT	OAK SUMMIT	OAK		DESIGNER'S		1	l	I	I	I		
Short Long Flush	1		1000	2000	SUMMIT 3000	HILLCREST 3000	CHOICE 500	HERITAGE 1000	HERITAGE 2000	HERITAGE 3000	STRATFORD 1000	STRATFORD 2000	STRATFORD 3000	LINCOLN 3000	OLYMPUS 500
Long		✓	1	1	1			1	1	1	1	1	1		
Flush								•	•	•	•	•	•	•	•
								•	•	•	•	•	•	•	•
Ribbed										•				•	
										•			•	•	
Carriage House 7 Designs	7 Designs	7 Designs	4 Designs	4 Designs	4 Designs	4 Designs	4 Designs								
CONSTRUCTION LAYERS 1	2	3	1	2	3	3	3	1	2	3	1	2	3	3	3
Steel			•												
Steel + Insulation				•					•			•			
Steel + Insulation + Steel															
DOOR THICKNESS 2" (5.1cm)	2" (5.1cm)	2" (5.1cm)	2" (5.1cm)	2" (5.1cm)	1-3/8"(3.5cm)	2" (5.1cm)	2" (5.1cm)	2" (5.1cm)	2" (5.1cm)	2" (5.1cm)	2" (5.1cm)	2" (5.1cm)	1-3/8"(3.5cm)	2" (5.1cm)	2" (5.1cm)
INSULATION	Polystyrene <sup>1</sup>	Polyurethane		Polystyrene <sup>1</sup>	Polystyrene <sup>1</sup>	Polystyrene <sup>1</sup>	Polyurethane		Polystyrene <sup>1</sup>	Polystyrene <sup>1</sup>		Polystyrene <sup>1</sup>	Polystyrene <sup>1</sup>	Polystyrene <sup>1</sup>	Polyurethane
R-VALUE <sup>2</sup>	6.64	13.35		6.64	6.48	9.05	19.40 <sup>A*</sup> /13.35**		6.64	9.05		6.64	6.48	9.05	19.40 <sup>A†</sup> /13.35 <sup>‡</sup>
STEEL THICKNESS															
Gauge (ga) 24 ga	24 ga	25/27 ga	25 ga	25 ga	27/27 ga	27/27 ga	27/27 ga	24 ga	24 ga	24/27 ga	25 ga	25 ga	27/27 ga	27/27 ga	27/27 ga
Gauge (mm) 0.61mm	0.61mm	0.53/0.42mm	0.53mm	0.53mm	0.42/0.42mm	0.42/0.42mm	0.42/0.42mm	0.61mm	0.61mm	0.61/0.42mm	0.53mm	0.53mm	0.42/0.42mm	0.42/0.42mm	0.42/0.42mm
WOODGRAIN EXTERIOR TEXTURE •	•	•	•	•	•	•	•	•	•	•	•	•	•	•	•
END STILES	-		-							-	-				
Galvanized •															
Painted															
THERMAL SEAL		,			•		•*	•	•	•			•	-	•†
BOTTOM WEATHER SEAL •			_		•		•	•	•	•	•	•		•	•
					•		•**			•			•	•	•‡
Steet Netamer	•	•	•	•			·	•	•		•	•			,
Aluminum Retainer					•		••			•			•		•†
Extruded Vinyl						•								•	•
DECORATIVE WINDOW OPTIONS •	•	•	•	•	•	•	•	•	•	•	•	•	•	•	•
WINDOW GLASS OPTIONS															
3/32" (0.24cm) Single Strength			•	•	•	•	•	•	•	•	•	•	•	•	•
1/8" (0.32cm) Tempered Double Strength	•	•													
Insulated Glass		•			•	•	•			•			•	•	•
Obscure •	•	•	•	•	•	•	•	•	•	•	•	•	•	•	•
DECORATIVE HARDWARE OPTIONS •	•	•	•	•	•	•	•								
EXTERIOR COLOR OPTIONS															
True White	•	•	•	•	•	٠	٠	٠	•	•	•	•	•	•	•
Almond	•	•	•	•	•		•	•	•	•	•	•	•		•
Wicker Tan •	•	•	•	•	•	٠	٠				•	•	•	•	•
Sandtone •	•	•	•	•	•	•	•	•	•	•	•	•	•	•	•
Terratone •	•	•	•	•	•						•	•	•		
Dark Brown	•	•	•	•	•	•	•	•	•	•	•	•	•	•	•
Hunter Green					•								•		
Gray					•								•		
Black							•								•
Golden Oak³ •	•	•			•					•			•		
Walnut <sup>3</sup>	•	•			•					•			•		
Mahogany <sup>3</sup> •	•	•			•					•			•		
WIND LOAD <sup>4</sup> AVAILABLE •	•	•	•	•	•	•	•*	•	•	•	•	•	•	•	•†
WARRANTY															
Paint Finish <sup>5</sup> Lifetime	Lifetime	Lifetime	15 Years	25 Years	Lifetime	Lifetime	Lifetime	Lifetime	Lifetime	Lifetime	15 Years	25 Years	Lifetime	Lifetime	Lifetime
Workmanship/Hardware <sup>5</sup> 3 Years	5 Years	Lifetime	1 Year	2 Years	3 Years	3 Years	Lifetime	3 Years	5 Years	Lifetime	1 Year	2 Years	3 Years	3 Years	Lifetime



<sup>1</sup> Insulation on Amarr brand doors has passed self-ignition, flamespread, and smoke developed index fire testing.

- 2 Calculated door section R-value is in accordance with DASMA TDS-163.

  A Based on independent laboratory test results.

  \* True White Bead Board only.

  \*\* All panels and colors except True White Bead Board

  † True White Short Panel only.

  \$\$\$ All panels and colors except True White Short Panel

  All panels and colors except True White Short Panel

  Various door heights and wide

<sup>4</sup> It is your responsibility to make sure your garage door meets local building codes.

<sup>5</sup> For complete warranty details, visit amarr.com or contact your local Amarr dealer.

Optional door locks available
Various door heights and widths available



**Our Philosophy.** Since 1951, we have successfully raised the standards of quality, value, and dependability in the garage door industry. Today, with the same promise of individual attention and great value for all our customers, we remain committed to offering Amarr products and services that raise those standards even higher.

Visit amarr.com for additional products, such as Amarr by Design custom wood carriage house doors, specialty doors, garage flooring, accessories, and a full line of Amarr commercial sectional, rolling sheet, and rolling steel doors.

Your Local Amarr Dealer:

#### **Entrematic**

165 Carriage Court Winston-Salem, NC 27105 800.503.D00R

www.amarr.com

Amarr, Classica, Stratford, and Oak Summit as words and logos are registered trademarks belonging to Entrematic Group AB or other companies controlled by the same organization. All rights reserved.

Entrematic reserves the right to change specifications and designs without notice and without incurring obligations.

Sectional door products from Entrematic may be the subject of one or more U.S. and/or foreign, issued and/or pending, design and/or utility patents.

©Entrematic Group AB 2014. All rights reserved. Printed in USA Form #6451114/60M/GVS







